

QWIK-PURE® / ÖWAMAT® highly efficient and economic condensate separation



QWIK-PURE[®] / ÖWAMAT[®] Oil-water Separators



Reliable Operation

The QWIK-PURE range was designed with decades of experience to work well with all lubricant types including Polyglycol to provide years of reliable service.



Adsorption Material

The heart of any oil-water separator is the adsorption material used, which is why QWIK-PURE uses an advanced filling material that is extremely light, and not messy.



Environmentally Safe

QWIK-PURE cartridges may be disposed of normally and are safe for sanitary landfills because the oil is securely trapped in the adsorption material, and sealed.



Ease of Use

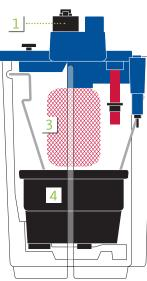
Easy, flexible installation with included multiple inlet options and lightweight filling cartridge with integrated handles makes service simple and clean.



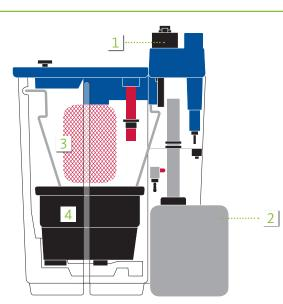
Future Proof

Multiple units can be used together and can accommodate total flow rates of over 7,000 scfm with the flow-splitter device.

How it Works



OWIK-PURE® Function



Click or scan to watch on



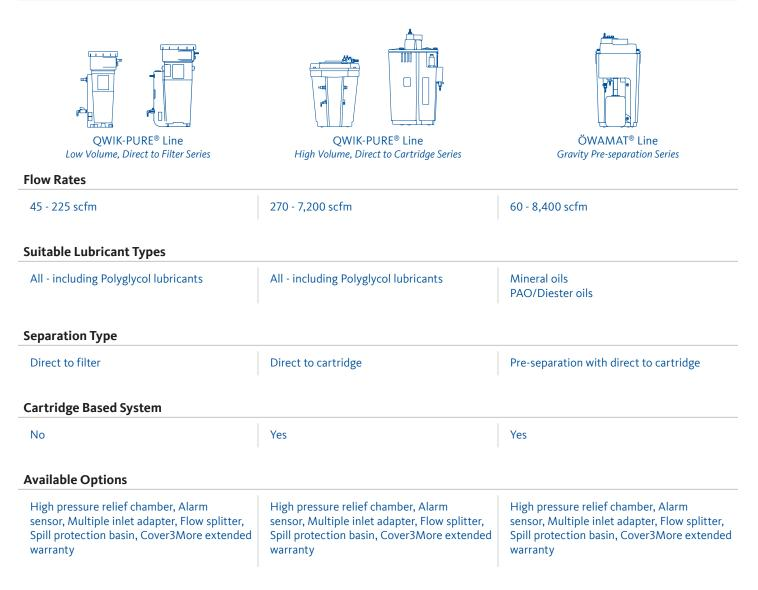
ÖWAMAT[®] Function

- 3. The condensate then flows through the oleophilic pre filter which has a large active filtering surface. With flow from inside to outside, it binds to and absorbs the oil in the filter chamber.
- 4. At the core is the OEKOSORB primary filter cartridge. Here, residual oils are reliably retained. What remains later is water which may be directly introduced into the sewer system.
- Oil contaminated condensate flows into the pressure relief chamber where the pressure is reduced without causing turbulence. Entrained coarse dirt particles are retained in a removable receiver.
- 2. Applicable to only the OWAMAT, in the separation tank, the oil settles on the surface of the effluent as a result of gravity separation and is fed into the spill proof oil receiver

QWIK-PURE[®] / ÖWAMAT[®] Oil-water Separators

The disposal of air compressor lubricant carryover in condensate is a concern, as is the variety of regulations across the country. Installation of an oil-water separator is simple. The oily condensate from each drain valve is individually piped to a depressurization chamber to reduce pressure to atmospheric. The clean water is then piped into an waste water drain. The separated oil is contained within the cartridge and/or held in a collection vessel for proper disposal.

Compare



Product Family







QWIK-PURE® 50

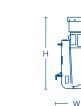
QWIK-PURE® 100

ÖWAMAT® 14

QWIK-PURE® High-Efficiency Oil-Water Separators with direct to cartridge filtration

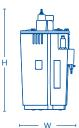
w

- > New filling material that increases performance
- > Works well with all lubricant types
- > Lightweight easy to change cartridge
- > Min. / max. ambient temperature: 41 °F / 140 °F
- > Max. condensate temperature: 140 °F
- > Max. operating pressure: 232 psig

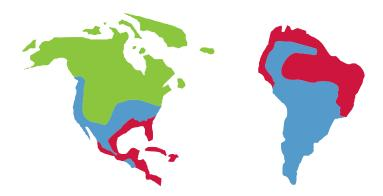








			D = depth	D = depth	D = depth
QWIK-PURE [®]	25	50	100	200	350
Condensate feed	2 x ½"	2 x ½"	3 x ½" 1 x 1"	3 x ½" 1 x 1"	3 x ½" 1 x 1"
Cartridge Capacity (gal)	1 x 1.3	1 x 2.4	1 x 5.2	1 x 4.9 1 x 5.3	1 x 9.8 1 x 10.7
Tank Capacity (gal)	2.6	4.9	17.7	30.51	60.34
Filling Capacity (gal)	1.1	3.1	12.4	19.15	36.24
Dimensions and Weight					
H x W x D (inches)	21 x 8	23 x 15	26 x 18 x 21	44 x 23 x 21	47 x 28 x 26
Weight (lbs)	7.7	12.7	24.5	70.6	92.6
		Max. Compressor Ho	rsepower Rotary Screw Compi	ressor	
Mineral Oils	25	50	100	200	350
PAO / Diestrer Oils	20	35	75	130	210
Polyglycol Oils	15	25	50	100	175



CLIMATE ZONE	YEARLY AVERAGE	CORRECTION FACTOR
Cool / Mild	66% RH 45°F	1.00
Medium / Arid	67% RH 55°F	.90
Hot / Tropical	72% RH 75°F	.80

FILTER CARTRIDGE LIFE CYCLE*					
1 Shift Operation 10-14 months					
2 Shift Operation	8-12 months				
3 Shift Operation	5-9 months				

*Ranges are approximate

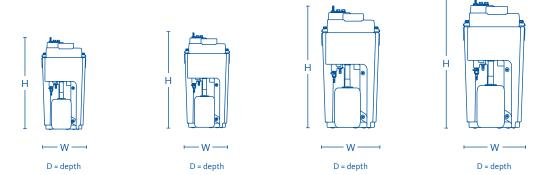
To use the sizing chart, first locate the closest applicable compressor horsepower value (for multiple compressors use the total system horsepower) of your compressed air system. Locate the row with the appropriate compressor lubricant for your particular application (i.e mineral oil) and you will instantly know the correct QWIK-PURE® model size for your compressor type. Multiply the compressor maximum compressor horsepower by the climate zone correction factor based on the location of your application.

Capacity tests and our long-term experience have enabled us to make locational adjustments to our capacity figures by taking global climate data into account. Regions in the southern United States (i.e San Antonio, TX) are subject to higher temperature and humidity levels throughout the year, which can yield different condensate treatment requirements. Therefore, if you feel that your regional location may have a significant impact on the application or installation, please consult your BEKO Technologies representative for details.

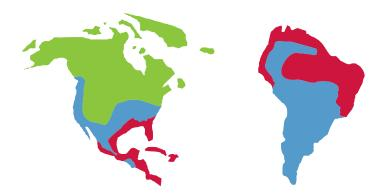
ÖWAMAT[®] Gravity Oil-Water Separators

with gravity pre-separation and cartridge filtration

- New filling material that increases performance
- > Works with condensate mixtures only
- > Lightweight easy to change cartridge
- > Min. / max. ambient temperature: 41 °F / 140 °F
- Max. condensate temperature: 140 °F
- > Max. operating pressure: 232 psig



ÖWAMAT [®]	12	14	15	16		
Condensate Feed	3 x ½" 1 x 1"					
Cartridge Capacity (gal)	1 x 0.7 1 x 1.4	1 x 1.8 1 x 2.8	1 x 4.9 1 x 5.3	1 x 4.9 1 x 5.3		
Tank Capacity (gal)	8.08	16.19	30.51	60.4		
Filling Capacity (gal)	6.00	12.23	22.27	41.9		
Dimensions and Weight						
H x W x D (inches)	27 x 22 x 14	34 x 25 x 16	43 x 30 x 21	46 x 39 x 26		
Weight (lbs)	29.8	40.8	80.5	116.9		
Max. Compressor Horsepower Rotary Screw Compressor						
Mineral Oils	50	110	210	450		
PAO / Diestrer Oils	40	75	130	280		



CLIMATE ZONE	YEARLY AVERAGE	CORRECTION FACTOR
Cool / Mild	66% RH 45°F	1.00
Medium / Arid	67% RH 55°F	.90
Hot / Tropical	72% RH 75°F	.80

FILTER CARTRIDGE LIFE CYCLE*					
	1 Shift Operation	10-14 months			
	2 Shift Operation	8-12 months			
	3 Shift Operation	5-9 months			
-					

*Ranges are approximate

IMPORTANT: if you do not know the condensate type (emulsion or mixture) of your application then please always use a QWIK-PURE®.

To use the sizing chart, first locate the closest applicable compressor horsepower value (for multiple compressors use the total system horsepower) of your compressed air system. Locate the row with the appropriate compressor lubricant for your particular application (i.e mineral oil) and you will instantly know the correct ÖWAMAT® model size for your compressor type. Multiply the compressor maximum compressor horsepower by the climate zone correction factor based on the location of your application.

Capacity tests and our long-term experience have enabled us to make locational adjustments to our capacity figures by taking global climate data into account. Regions in the southern United States (i.e. San Antino, TX) are subject to higher temperature and humidity levels throughout the year, which can yield different condensate treatment requirements. Therefore, if you feel that your regional location may have a significant impact on the application or installation, please consult your BEKO Technologies representative for details.



At a Glance

	ard Warranty up t				
up to 18 M	Nore can be added onths after purch	ase	Cove	r3More 25 - 60 Months	

Cover3More is available on all our product lines					
DRYPOINT [®] RA Refrigerant Air Dryers BEKOMAT [®] Zero Air Loss Drains					
DRYPOINT [®] X / AC	Desiccant Air Dryers	QWIK-PURE [®] /ÖWAMAT [®]	Oil-water Separators		
DRYPOINT [®] M Membrane Air Dryers		METPOINT [®]	Instrumentation		
CLEARPOINT®	Filters and Water Separators	BEKOKAT®	Hydrocarbon Removal Systems		

How it Works

- 1. Select the product or products that you wish to cover with the extended warranty.
- Simply add 8% to the net price of each product or call your sales representative if you need help calculating your final net price.
- 3. Include this information as a line item with your purchase order or purchase the warranty extension up to 18-months post-sale.

What we need from you: It's not much. In fact, if you are purchasing the Cover3More extended warranty with a new equipment purchase, all you have to do is include a line item on your order indicating which items you wish you cover, and we will take care of the rest. If you happen to be adding coverage to a product you've already taken delivery of, then all we need is the company name and contact information of the original purchaser, the product model number of the product to be covered, serial number, and original purchase order number or BEKO Technologies invoice number, and we will apply coverage appropriately. Please feel free to contact us at +1 (800) 235-6797 to get started.

All maintenance procedures, including filter element changes, must be carried out in accordance with the manual in order to maintain any warranty.

Compare

We give you more: In addition to a robust, standard 2-year warranty on BEKO Technologies products, we offer our customers the option of extending the standard warranty even further with the **Cover3More** program – a low cost, all-encompassing, and simple warranty extension program.

- > Extends the standard factory warranty for an additional 3-years
- > May be purchased at any time up to 18-months post-sale
- > No hassle and easy to calculate without any hidden costs

Secure your future with a minimal investment. The **Cover3More** extended warranty program from BEKO Technologies ensures that your investment is covered for a total of 5-years at a nominal cost.

- > 2-year standard warranty covers parts and labor
- > 3-year extended warranty covers parts only, no parts restrictions
- > Significantly reduces your risk of having unexpected costs

Reliability you can count on: With the Cover3More extended warranty program, BEKO Technologies not only lengthens the standard warranty period by 3-years from the installation date, but also draws on the company's vast compressed air industry experience to quickly resolve any product problems you may experience in the least disruptive way possible, thereby keeping downtime to an absolute minimum. Should a repair be required, it will be handled by qualifed, authorized personnel, and only original parts will be used.

What's in the fine print: The optional 36-month warranty extension (i.e. Cover3More) is a limited extended warranty that covers parts only from months 25-60.

However, all of the aforementioned installation, performance, and quality requirements must still be met in order to maintain extended warranty coverage. Failure to do so will render all warranties null and void.

The limited extended warranty coverage may be purchased and applied to any of the BEKO Technologies product lines included in the scope of the Cover3More extended warranty program from the original date of purchase from BEKO Technologies to 18-months thereafter. Extended warranty coverage may not be purchased during the final 6-months of the standard warranty coverage, which are months 19-24 from the date of shipment or at BEKO Technologies' discretion, the date of installation.

The purchase price of the Cover3More limited extended warranty is not prorated and the current published purchase price is always applied.

Should the extended warranty coverage be purchased post-delivery or post-sale, then the serial number of all products to which the warranty shall be extended must be provided to BEKO Technologies at the time of purchase of the extended warranty.

Reliable | Efficient | Innovative

What can we do for you?



BEKO TECHNOLOGIES CORP. 900 Great Southwest Pkwy SW Atlanta, GA 30336 USA

Phone +1 (404) 924-6900 www.bekousa.com







Subject to technical changes without prior notice; the information provided does not represent characteristics of state at the time of sale. (a) Registered Trademarks of BEKO TECHNOLOGIES GmbH, Neuss, Germany and BEKO TECHNOLOGIES CORP, Atlanta, GA USA.